



DOWNTOWN SF

STREET REPORT

CLEAN AND SAFE January 2024

The information, data, and photos in this report are based on services provided by the Downtown SF Partnership Cleaning and Community Engagement Ambassadors and the Special Projects team. The data in this report is recorded in an application called StatView.

STREET REPORT | CLEANING SNAPSHOT



Let's Talk Trash!



of trash removed in the month of January

14,350 lbs.

PREVIOUS MONTH: December 14,125

MONTH OVER MONTH

PREVIOUS YEAR: January 2023 9,425

YEAR OVER YEAR **52%**

Total cleaning tasks completed

Cleaning Tasks	current month: January	PREVIOUS MONTH: December	MONTH OVER MONTH December 2023 to January 2024	previous year: January 2023	YEAR OVER YEAR January 2023 to January 2024	YTD
Bags of Trash Collected	574	565	2%	309	86%	5,491
Pan & Broom Sweeps - Block Faces Completed	6,676	3,394	-15%	1,254	432%	56,870
Graffiti Tags Abated	376	199	-48%	508	-25%	4,144
Hazardous Needles	10	18	200%	2	400%	473
Hazardous Waste - Feces	245	81	-33%	86	184%	1,275
Oversized Debris Collected	265	218	-38%	26	113%	2,662
Trash Can Wipe Downs	169	82	-38%	7	919%	1,888

Graffiti Tags Abated

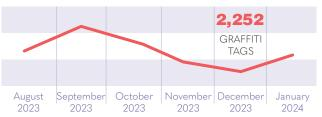
High Priority Cleaning

Tasks by Percentage

GRAFFITI

FECES

NEEDLES



Hazardous Waste



STREET REPORT POWER WASHING

The Downtown SF Partnership regularly power washes and steam cleans the sidewalks throughout the 43-square block district. View the latest power washing schedule at DowntownSF.org.





CURRENT MONTH: January 109

PREVIOUS MONTH: December 54

MONTH OVER MONTH 109%



STREET REPORT | REQUESTS FOR SERVICES

In Fall 2022, the Downtown SF Partnership and SF311 partnered on a pilot project allowing Downtown SF Cleaning Ambassadors to complete and close out service requests made to SF311 via the "Connected Worker App".



52

Requests made in 311 completed by Downtown SF Partnership





Cleaning incidents reported to Downtown SF Partnership Dispatch

Quality of life incidents reported to Downtown SF Partnership Dispatch



Cleaning Request Response Time: WITHIN 30 min



Graffiti Removal Request Response Time: 24 hours

STREET REPORT

AMBASSADOR OF THE MONTH





Congratulations!

Francisco Villalta

Francisco Villalta is the January Ambassador of The Month. Francisco has been with DSFP for six months and has proven he's one of the best Cleaning ambassadors DSFP has. Mr. Villalta loves being in the field and meeting new people. I know with Francisco's skills he'll be a team lead in no time.

Keep up the great work!





STREET REPORT QUALITY OF LIFE



total quality of life issues addressed for the month of **January**.

Quality of Life Incidents by Percentage

SIT/LIE ADVISEMENT IS 76% Plus of all quality of life incidents.

WELLNESS CHECKS IS 22% of all quality of life incidents.

1

MONTH OVER MONTH December 2023 to January 2024

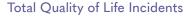
980%

YEAR OVER YEAR January 2023 to January 2024

55%



Saftety & Quality of Life Incidents	current month: January	previous MONTH: December	MONTH OVER MONTH December 2023 to January 2024	previous _{YEAR:} January 2023	YEAR OVER YEAR January 2023 to January 2024	YTD
Aggressive Panhandling	8	1	-33%	0	100%	8
Noise/ Disturbance	2	4	-80%	0	100%	2
Open Drug Use	4	1	94%	0	100%	4
Public Intoxication	3	2	0%	0	100%	3
Sit/Lie Advisement	246	12	-26%	127	-94%	246
Wellness Checks	72	11	-28%	0	100%	72







of all quality of life incidents.


NOISE DISTURBANCE IS

STREET REPORT | COMMUNITY ENGAGEMENT

Need directions? We'll be your guide!

Downtown SF Partnership provided directions to 95 district visitors during the month of January.

Task	current month: January	PREVIOUS MONTH: December	MONTH OVER MONTH December 2023 to January 2024	previous year: January 2023	YEAR OVER YEAR January 2023 to January 2024	YTD
Business Checks	105	6	1,650%	16	556%	105
Directions	141	20	605%	206	-31%	141
Interactions	185	148	25%	32	478%	185



STREET REPORT | BEFORE & AFTER

Before





Before

After



Before





Before



Before



Before



After





STREET REPORT

DEFINITIONS For the Terms Used in the Statistics

Aggressive Panhandling

Panhandling while making unwanted physical contact, following, making repeated requests, yelling, or blocking the path of passers-by.

Assault

Assault according to state and federal law, witnessed by an ambassador.

Business Checks

Contact with a merchant or property owner to either;

A) Conduct periodic visits to merchants to provide materials and check in on businesses.

B) Respond to a merchant request for service.

Directions

Directions provided by Ambassadors to any person requesting information.

Interaction

Any contact with a person who may be experiencing homelessness.

Noise/Disturbance

Individuals behaving in a verbally threatening or aggressive manner towards unwilling recipients, such as yelling at, threatening, or slandering in public.

Public Intoxication

Individual(s) that is/are publicly intoxicated, as determined by law enforcement on the scene.

Referrals Made

Referral to service provider for clothing, food or shelter.

Sit/Lie Violations

Restricts sitting or lying on sidewalks citywide 7am - 11 pm (City and County of San Francisco Proposition L Ordinance)

Trespassing

San Francisco Municipal Police Code Section 25 provides that no person shall willfully remain upon any private property or business premises after being notified to leave by the owner.

Vandalism

Destruction or defacing of public or private property.

Wellness Checks

Verbal or visual check to ensure an individual's safety and well-being.



STREET REPORT REQUEST SERVICES

Did You Know?

There's 3 ways to request cleaning and safety services.



Call: Dispatch 415-829-3878



Email: Service@DowntownSF.org



Visit:

DowntownSF.org/request-services



Hours of Operation: 6 am to 8pm Daily

_	
ſ	
J	

Be In The Know!

Sign up for our e-newsletter at DowntownSF.org

DOWNTOWN SF

